"Cs for Tomorrow 2018" Medium-term management initiative FY 2016–2018

April 25, 2016 Hideki Kobori, President Asahi Kasei Corporation

Asahi **KASEI**



Review of "For Tomorrow 2015"

- 1. Performance results
- 2. Actions advanced

New management initiative "Cs for Tomorrow 2018"

- 1. Recognition of operating climate and main areas of focus
- 2. Basic concept of "Cs for Tomorrow 2018"
- 3. Financial targets
- 4. Basic strategy
- 5. Main performance metrics
- 6. Future path for each sector
- 7. Financial and capital strategy

Disclaimer:

The forecasts and estimates shown in this document are dependent on a variety of assumptions and economic conditions. Plans and figures depicting the future do not imply a guarantee of actual outcomes.

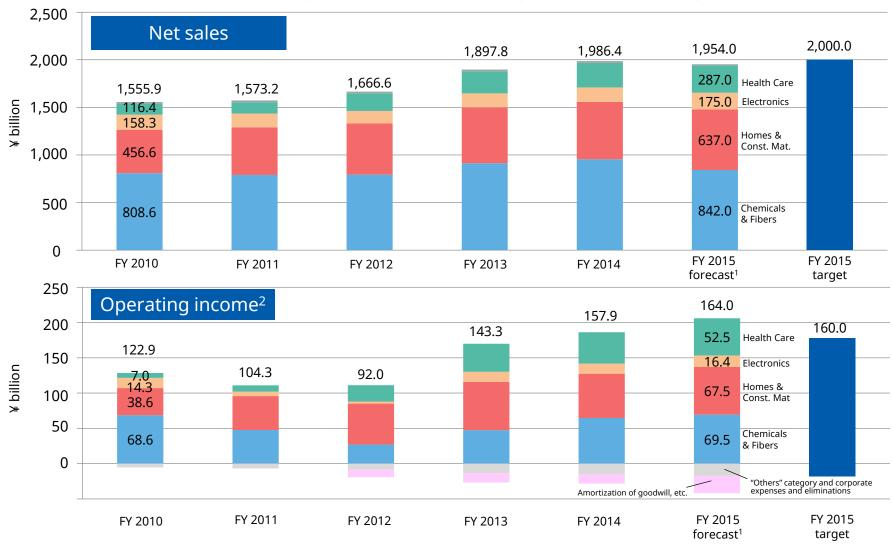


Review of "For Tomorrow 2015" (2011–2015)



1. Performance results (1)

Both net sales and operating income proceeded as planned

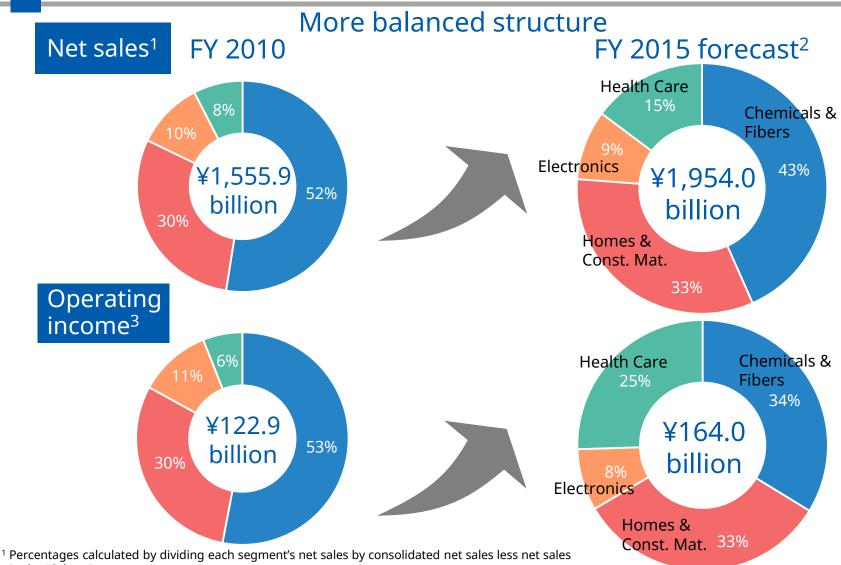


¹ Forecast in February 2016

² Operating income in Health Care and Electronics excludes amortization of goodwill, etc. related to acquisition of ZOLL and Polypore, which is shown as "Amortization of goodwill, etc."



1. Performance results (2)



in the "Others" category

² Forecast in February 2016

³ Percentages calculated by dividing each segment's operating income by consolidated operating income less operating income in the "Others" category and corporate expenses and eliminations; operating income in Health Care and Electronics excluding amortization of goodwill, etc. related to acquisition of ZOLL and Polypore is used for this calculation

1. Performance results (3) Asahi**KASEI**Trend after transition to holding company configuration

Holding company configuration adopted in 2003 improved decision speed, cash flow management, and financial results. "For Tomorrow 2015" brought greater earnings ability and consolidated financial strength.

			"For Tomorrow 2015"					
(¥ billion, except where noted)	FY 2003	FY 2010	FY 2011	FY 2012	FY 2013	FY 2014	FY 2015	FY 2015
(comen, except mare neces,	000					0	forecast ¹	target
Net sales	1,253.5	1,555.9	1,573.2	1,666.6	1,897.8	1,986.4	1,954.0	2,000.0
Operating income	60.9	122.9	104.3	92.0	143.3	157.9	164.0	160.0
Operating margin	4.9%	7.9%	6.6%	5.5%	7.6%	7.9%	8.4%	8.0%
Net income	27.7	60.3	55.8	53.7	101.3	105.7	90.0	
Overseas sales ratio	19%	29%	27%	29%	32%	34%	36%	32%
Total assets	1,249.2	1,425.9	1,410.6	1,800.2	1,915.1	2,014.5		
Net worth ²	450.5	663.6	706.8	812.1	912.7	1,082.7		
Interest-bearing debt	278.3	253.9	184.1	381.4	303.9	269.0		
Net income per share (¥)	19.6	43.1	39.9	38.4	72.5	75.4	64.2	
Dividends per share (¥)	6	11	14	14	17	19	20	
Payout ratio	30.6%	25.5%	35.1%	36.4%	23.5%	25.2%	31.0%	30%
Net incomee per shareholders' equity (ROE) ³	6.4%	9.3%	8.1%	7.1%	11.7%	10.6%	8.1%	10%
Net income per shareholder's equity and	5.0%	7.9%	6.9%	4.8%	7.3%	7.5%	6.4%	7%
interest-bearing debt (ROIC) ³	3.0%	7.9%	0.9%	4.0%	7.5%	7.5%	0.490	7 90
D/E ratio	0.62	0.38	0.26	0.47	0.33	0.25	0.45	

A need to facilitate greater coordination among different businesses remained

 $^{^{1}}$ Forecast in February 2016 2 Net assets less minority interests 3 FY 2015 forecast is approximate

2. Actions advanced (1) Basic framework

Megatrends

Creating for Tomorrow—the Asahi Kasei Group is creating new things for the future based on the perspectives of "living in health and comfort" and "harmony with the natural environment."

Group Mission and Values

Basic Strategy

1. Business strategy

Pursuit of growth

- 1. Expansion of world-leading businesses
- 2. Creation of new value for society

Promotion of businesses based on living in health and comfort and harmony with the natural environment

- 1) Environment & Energy
- 2) Residential Living
- 3) Health Care

2. Reformation of corporate systems

Promotion of "one AK" management

- 1. Global business expansion
- 2. Creation of new businesses
- 3. Propagation of our mission, values, and vision
- 4. Human resource policies
- 5. Management control, resource allocation

Streamlining for improved profit structure

Asahi **KASEI**

2. Actions advanced (2) Major items

1. Expansion of world-leading businesses

Capacity expansion and sales increase for:

Acrylonitrile (Korea, Thailand), S-SBR (Singapore), Roica (Thailand), Bemberg, spunbond (Thailand), Hipore (Korea, China), photosensitive dry film (China), Planova, etc.

2. Creating new value for society

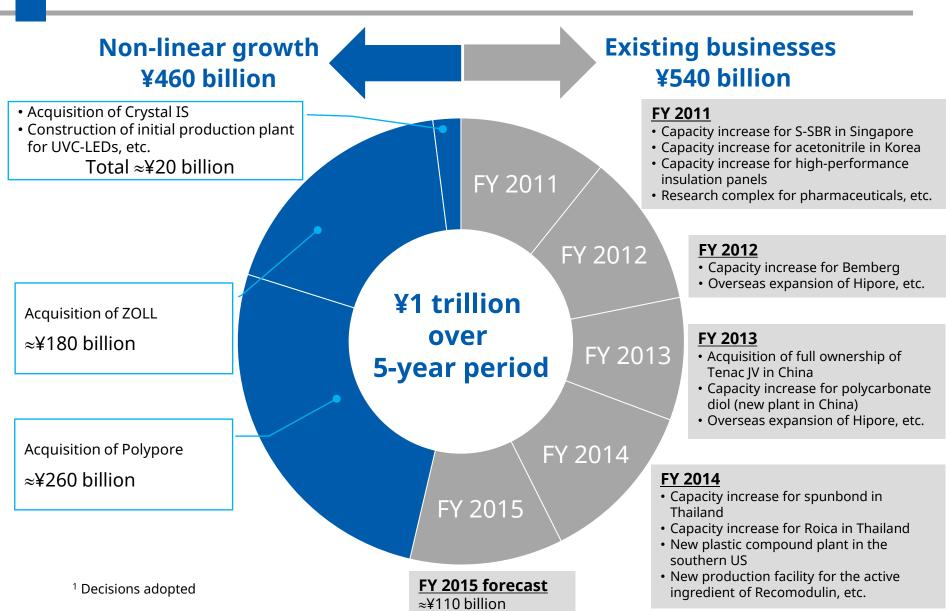
- 1) Environment & Energy
 - Reinforcing battery separator business (acquisition of Polypore)
 - Commercializing UVC-LEDs
 - Advancing CO₂ chemistry business (R&D)
 - Expansion and growth of Neoma phenolic foam insulation panels
- 2) Residential Living
 - Group-wide effort to pursue new value for society with HH2015 demonstration house
 - Offering products tailored to different family compositions and lifestyles
 - Promotion of business rebuilding older condominiums
- 3) Health Care
 - Entering and expanding in acute critical care with acquisition of ZOLL
 - Business expansion with new drugs such as Teribone and Recomodulin

3. Improved earnings structure

- Strengthening domestic petrochemical business
- Company-wide application of streamlining project

2. Actions advanced (3) Investments¹ under "For Tomorrow 2015"

Asahi **KASEI**





Pile installation data issue

Regarding the occurrence of data manipulation in the installation of precast concrete piles by Asahi Kasei Construction Materials Corp., we deeply apologize to our customers and other related parties who placed their trust in us.

Taking this issue with the utmost gravity, the Asahi Kasei Group is performing necessary investigation both internally and externally, and will reinforce efforts to achieve thorough legal compliance and to prevent any recurrence as we work to restore the trust of our stakeholders.

Restoring trust

Heighten awareness for compliance, restore the trust of society/customers together as one, based on the "three actuals"

The "three actuals"



Focus on the facts, act sincerely in accordance with them

The "three actuals" are an indispensable step in quality improvement: go to the actual place in person, see the actual thing with your own eyes, and know the actual facts.



Measures to enhance compliance



Top down

Enacting compliance policy; thorough identification of risks from birds-eye view

- Preparing Global Code of Conduct
- Disseminating policy and performing education



Bottom up (on-site perspective)
Inspection for risks; continuous
implementation of measures

- Reinspection for latent risks in each business
- Assigning priority to risks
- Studying and implementing countermeasures in accordance with priority

Structure

- Newly established Risk Management & Compliance section for centralized aggregation of risk information and cases related to compliance
- Person responsible for risk management and compliance assigned in each business division, obtaining thorough compliance and thoroughly identifying risks within each organization



New management initiative "Cs for Tomorrow 2018"



"Cs for Tomorrow 2018" (CT2018)

Building the base for the next phase with various Cs

Group Slogan

Creating for Tomorrow

Create new markets through connections

External • CVC¹, joint R&D • M&A • Alliances Connect • Group-wide • People and businesses Geography • Accelerating globalization

Restore trust based on three Cs

Compliance

Thorough compliance based on the "three actuals"

Communication

Open communication that fosters mutual understanding and trust

Challenge

Relishing new challenges to advance and evolve

¹ Corporate venture capital

1. Recognition of operating climate and main areas of focus

Providing solutions to two important challenges faced by society with diversified businesses

Management

Greater importance of transparency and CSR

The environment

Shift to sustainable society; tightening environmental regulations

Healthcare

Expansion of global healthcare markets

IT
Spread of IoT and other IT advances

Society of clean environmental energy

Energy

Increasing energy demand; diversification of supply

Demographic change

Increasing world population; aging population in developed countries

Society of healthy/comfortable longevity with peace of mind

Social economy

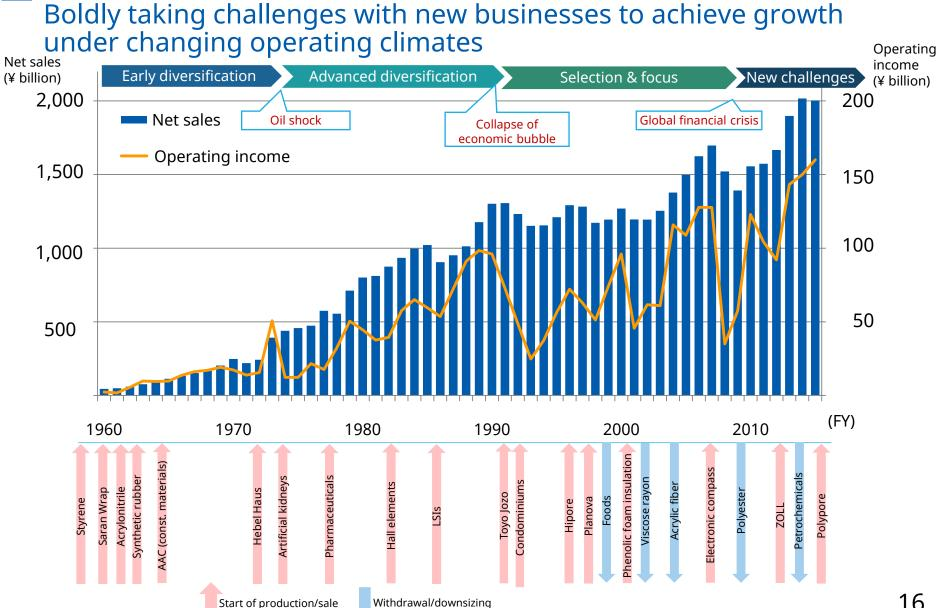
Increasing globalization; growing geopolitical risks

Food

Growing food demand



History of portfolio transformation



2. Basic concept of "Cs for Tomorrow 2018"

Advancing toward 2025

Creating a portfolio of high-profitability, high valueadded businesses



Focus of CT2018

Building the base for the next phase with connections among diverse businesses and diverse human resources

Basic strategy

Pursuit of growth and profitability

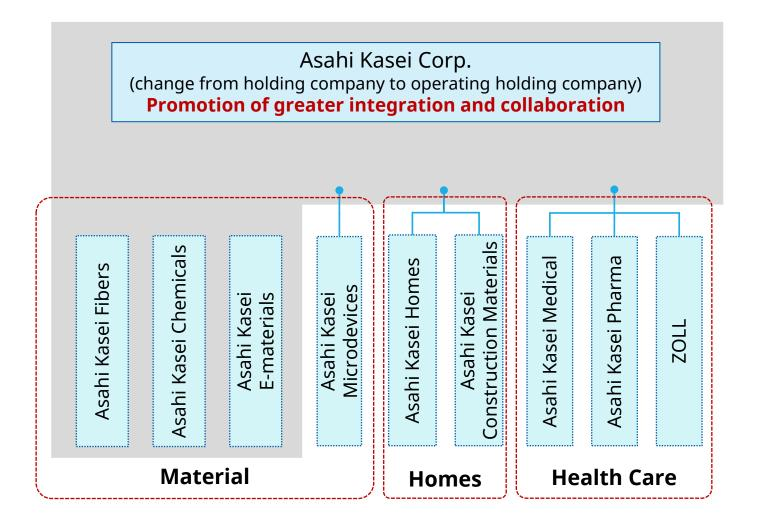
Creation of new businesses

Acceleration of globalization



Structure to enhance connections among businesses and human resources

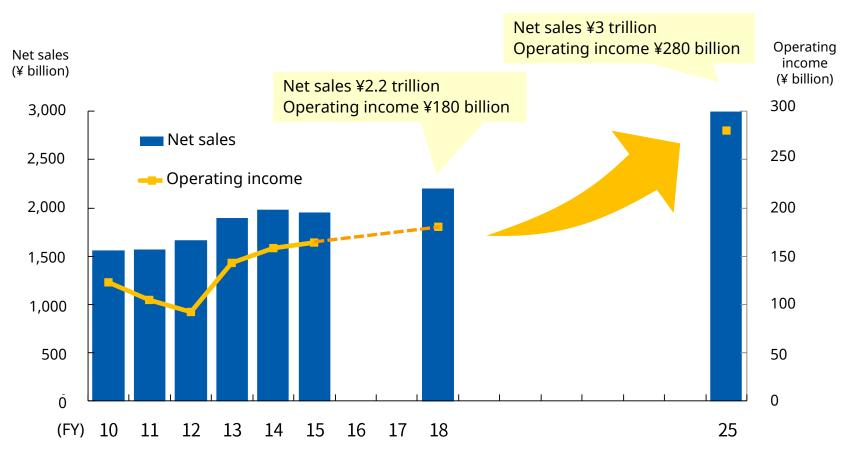
Three business sectors and operating holding company configuration from April 2016





3. Financial targets¹

Building a portfolio of high value-added businesses with high profitability

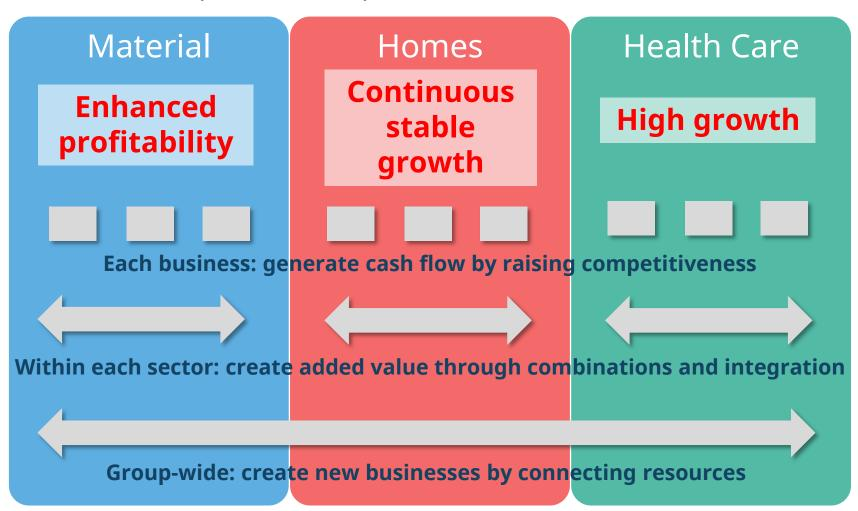


FY 2016–2018: Three years to build the base to achieve 10-year targets

¹⁹

4. Basic strategy (1) Pursuit of growth and profitability

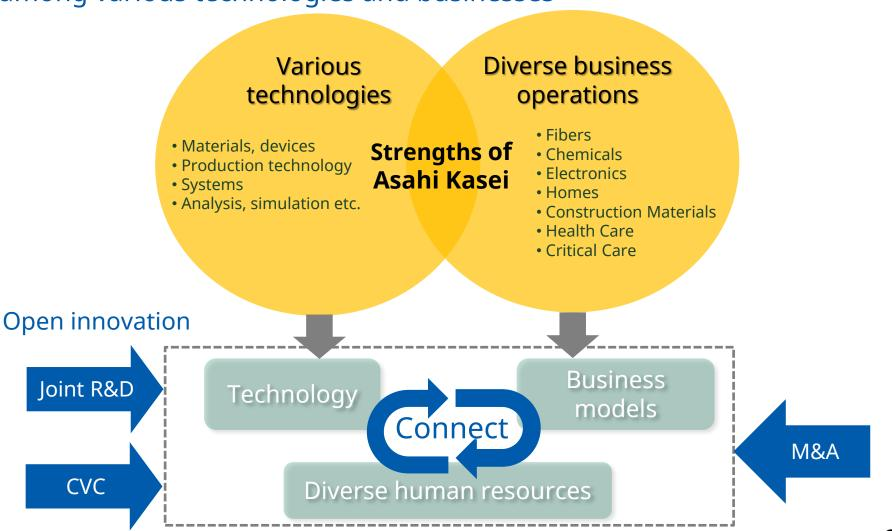
Each business sector plays its role under the new configuration, the Asahi Kasei Group as a whole provides value that contributes to society



Asahi **KASEI**

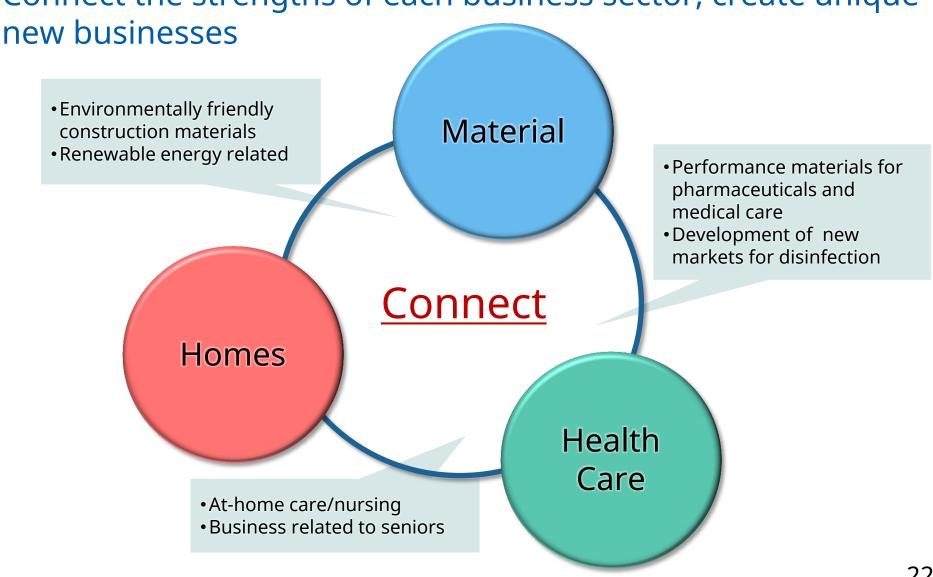
4. Basic strategy (2) Creation of new businesses

Leveraging Asahi Kasei's diversity to create value through combinations among various technologies and businesses



4. Basic strategy (2) Asahi **KASEI** Creation of new businesses (combining strengths)

Connect the strengths of each business sector, create unique



Asahi **KASEI**

Fields of focus

4. Basic strategy (2)
Creation of new businesses (approach to R&D)

New configuration gathers human resources to yield synergies; connecting R&D to new business creation with 3-axis perspective

Environment/energy Foster and acquire Hydrogen production core technology Gas separation Acquire technology seeds Gas sensors Apply technology laterally **Automotive CVC** Gas sensors Performance composites Battery materials Health care UVC-LEDs for sterilization Strengths New health care materials of Asahi Coordination/ **Heighten added value** Kasei combination Business models, solutions **Utilize market channels** M&A Enhance and fully utilize business platforms

Asahi **KASEI**

4. Basic strategy (3) Acceleration of globalization

Europe

(mature markets; origin of standards and regulations)

 Enhance marketing functions in automotive/healthcare-related businesses

Asia

(transitioning from manufacturing base to growth market)

- Raise competitiveness of manufacturing
- Serve markets in China and ASEAN

North America

(continuing growth; origin of innovation)

- Expand automotive/healthcare-related businesses
- Obtain leading-edge technology by utilizing CVC

Japan

(continuing growth; origin of innovation)

- Lead R&D and create new businesses
- Heighten technology at "mother factories"

Globalization

- Develop business through M&A; create new business models
- Adapt to new trade arrangements such as TPP



5. Main performance metrics (1)

EV 2003	EV 2010	FY 2015	FY 15-18	FY 2018	FY 2025
112003	11 2010	forecast ¹	annual growth	target	outlook
1,253.5	1,555.9	1,954.0	4.0%	2,200.0	3,000.0
60.9	122.9	164.0		180.0	280.0
4.9%	7.9%	8.4%		8.2%	9.3%
27.7	60.3	90.0		110.0	
125.3	207.8	271.0		300.0	
19.6	43.1	64.2		78.0	
30.6%	25.5%	31.0%		35.0%	
6.496	0 3%	Q 10%		9.0%	10.0%
0.470	9.570	0.170		9.070	10.0%
5 O06	7 006	6 406		7 006	8.0%
3.0%	7.970	0.4%		7.0%	0.0%
0.62	0.38	0.45		0.50	0.50
113	86	120		110	110
	60.9 4.9% 27.7 125.3 19.6 30.6% 6.4% 5.0%	1,253.5 1,555.9 60.9 122.9 4.9% 7.9% 27.7 60.3 125.3 207.8 19.6 43.1 30.6% 25.5% 6.4% 9.3% 5.0% 7.9% 0.62 0.38	FY 2003 FY 2010 forecast¹ 1,253.5 1,555.9 1,954.0 60.9 122.9 164.0 4.9% 7.9% 8.4% 27.7 60.3 90.0 125.3 207.8 271.0 19.6 43.1 64.2 30.6% 25.5% 31.0% 6.4% 9.3% 8.1% 5.0% 7.9% 6.4% 0.62 0.38 0.45	FY 2003 FY 2010 forecast¹ annual growth 1,253.5 1,555.9 1,954.0 4.0% 60.9 122.9 164.0 4.9% 7.9% 8.4% 27.7 60.3 90.0 125.3 207.8 271.0 19.6 43.1 64.2 30.6% 25.5% 31.0% 6.4% 9.3% 8.1% 5.0% 7.9% 6.4% 0.62 0.38 0.45	FY 2003 FY 2010 forecast¹ annual growth target 1,253.5 1,555.9 1,954.0 4.0% 2,200.0 60.9 122.9 164.0 180.0 4.9% 7.9% 8.4% 8.2% 27.7 60.3 90.0 110.0 125.3 207.8 271.0 300.0 19.6 43.1 64.2 78.0 30.6% 25.5% 31.0% 35.0% 6.4% 9.3% 8.1% 9.0% 5.0% 7.9% 6.4% 7.0% 0.62 0.38 0.45 0.50

FY 2016-2018 investment plan: ¥700 billion

¹ Forecast in February 2016

² Operating income, depreciation, and amortization (tangible, intangible, and goodwill)

³ FY 2015 forecast is approximate

Asahi**KASEI**

5. Main performance metrics (2) Concept for growth of each business sector¹

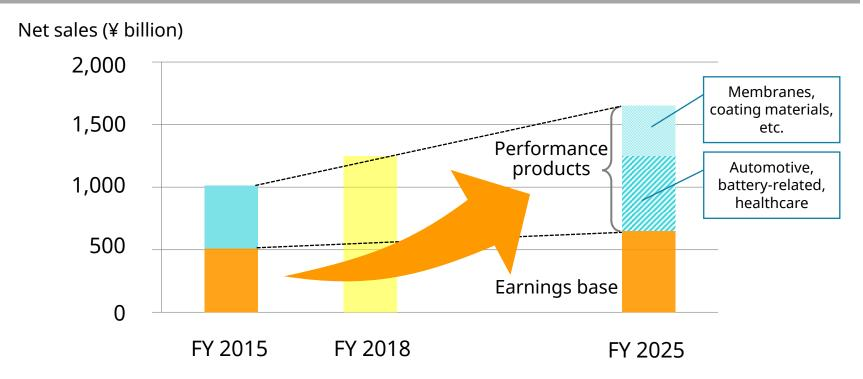
(¥ billid	on)	FY 2015 forecast ²	FY 15–18 increase, growth rate	FY 2018 target	FY 18–25 increase, growth rate	FY 2025 outlook
Material	Net sales	1,017.0		1,250.0		1,650.0
	Operating income	76.5		100.0		140.0
	Operating margin	7.5%	+0.5 pt	8.0%	+0.5 pt	8.5%
Homes	Net sales	637.0		700.0		1,000.0
	Operating income	67.5	+2.5	70.0	+30	100.0
	Operating margin	10.6%		10.0%		10.0%
Health Care	Net sales	287.0	8.8%/year	370.0	7.2%/year	600.0
	Operating income	37.5		50.0		80.0
	Operating margin	13.1%		13.5%		13.3%

¹ Total of net sales and operating income targets and outlooks shown here does not match that shown on the preceding page

² Forecast in February 2016



6. Future path for each sector: Material



CT2018 Policy

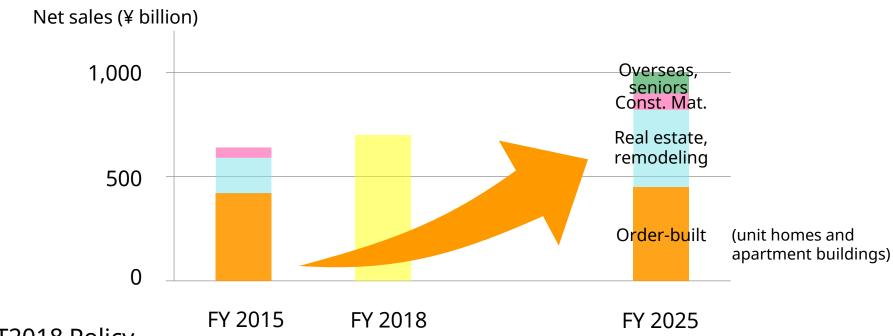
Enhance profitability by strengthening established businesses; advance measures for the future that span across the sector

Policy advancing toward FY 2025

- Seek greater profitability by expanding in performance products
- Solidify No. 1 position of battery separator business
- Use combined strength to cultivate new markets for materials



6. Future path for each sector: Homes



CT2018 Policy

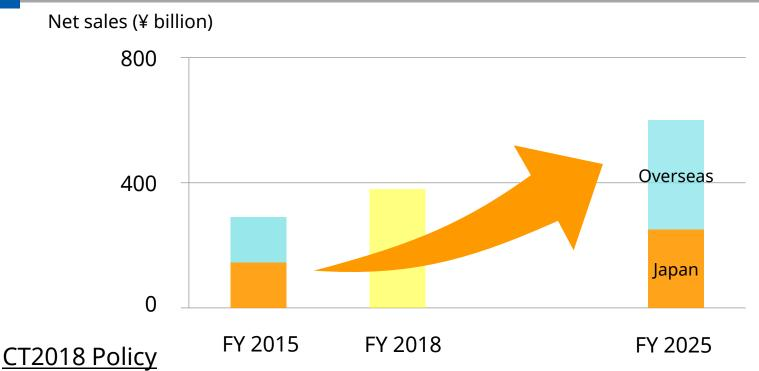
Secure stable earnings in main businesses (order-built homes, AAC); seek stable growth by expanding real estate, remodeling, and insulation materials

Policy advancing toward FY 2025

- Secure stable earnings by raising market share for established businesses
- Advance new businesses focused on medium-rise homes, seniors, and overseas markets
- Create distinctive added value through connections with other sectors in Asahi Kasei



6. Future path for each sector: Health Care



Strengthen profitability of domestic businesses; build global business base for growth as 3rd major pillar of the Asahi Kasei Group

Policy advancing toward FY 2025

- Increase overseas sales; operating income to reach 1/3 of Asahi Kasei Group total
- Pharmaceuticals: Recomodulin as the growth driver for global expansion
- Medical devices: grow by further utilizing and strengthening global platform



Material (1)

Enhance connections among businesses, achieve high profitability through optimized business portfolio

Sector-wide measures

1. Enhance connections among businesses in the sector

- Advance sector-wide marketing and approach to customers
- Identify projects and create new businesses through deeper collaboration among businesses and R&D organs
- Utilize IT to build structure of global operations

2. Advance global strategy in each area

- Expand and network in US/Europe (engineering plastics, battery separators, electronics, etc.)
- Enhance Asian manufacturing sites (S-SBR, battery separators, compounds, Roica, nonwovens, acrylonitrile, Duranate, photosensitive dry film, photopolymers, etc.)
- Utilizing Polypore sites (US, Europe, China, India)



Material (2)

Key businesses

Expand environment/energy and automotive-related businesses

- Expand earnings from battery separator
- Expand automotive-related businesses (sensors, audio LSIs, weight-saving materials, battery materials, coating materials, application of electronics technology, etc.)
- Advance CO₂ chemistry, other environmental technology (isocyanates, polycarbonate, etc.)

Strengthen in healthcare/hygiene

- Expand earnings by enriching product lineup and expanding capacity (pharmaceutical additives, materials/components for medical devices, hygienic materials, filters, water treatment, films, pharmaceutical manufacturing-related products, etc.)
- Develop field of disinfection (UVC-LEDs)

Others

Enhance profitability of other established businesses

- Enrich lineup of high value-added products, globalize
- Joint operation of naphtha cracker (from April 2016)
- Optimize domestic petrochemical derivatives businesses

Raise

customer

new value

combined

through



Material (3) Automotive

Sector-wide comprehensive approach to automotive-related customers Strengthen regional strategy by establishing new bases and organic coordination

- among global sites
- Strengthen combined marketing function
- Comprehensive proposals of various key products with features for the environment, safety, comfort, and design

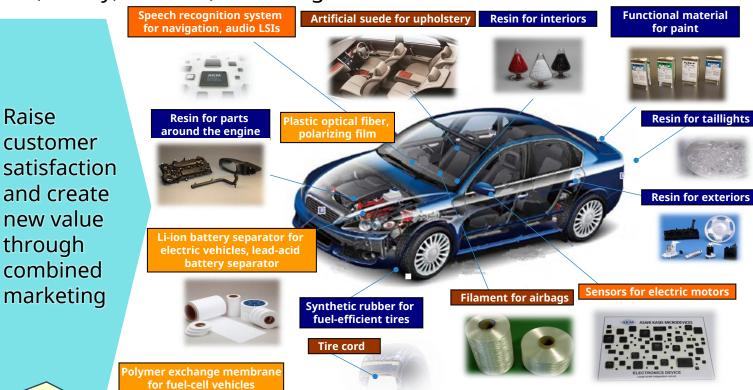
Fibers

Performance polymers

Performance materials

Battery separators

Electronics



Automotive Marketing Dept. established for greater internal coordination

Glass fabric and photosensitive dry

film for printed wiring boards



Material (4) battery separators

Integrate technology and marketing, deliver value to customers

- Shift from organizational integration to new value proposals for customers
- Utilize Asahi Kasei Group technology for materials, analysis, and manufacturing
- Optimum global manufacturing, marketing, and development configuration to meet customer needs









- Presence and development strength in consumer electronics
- Continuing growth of ITrelated markets
- Strength in automotive applications
- Rapid market expansion from stricter environmental regulation
- World-leading presence
- •Stable market growth centering in emerging countries
- Market inflection with spread of ISS* vehicles

Solidify world-leading position through unique solution proposal ability having both wet and dry processes, with global manufacturing, marketing, and development configuration, meeting various customer needs

Strengthen customer support, capture demand in emerging markets, develop new products with group technology

Pursue synergy between lead-acid and Li-ion battery separators



Homes (1)

Vision for the Homes sector

- Continue as a core sector and the main pillar of earnings for the Asahi Kasei Group
- Continue to contribute to people's healthy and comfortable living
- Create new value in unique ways together with other sectors



Adapt to changes in the management environment, meet the changing needs of society

lifestyle proposals to meet changing needs, international business, business alliances/acquisitions, new business models, demand boost from Tokyo Olympics

Declining birthrate and aging population

Changes in culture, lifestyles

Renewal of social infrastructure

Limitation of domestic economic growth



Homes (2)

Ascertain society's needs

- Further strengthen established businesses with comprehensive products, construction, and services
- Expand value chain through business development

Business strategy

- 1. Stable growth of core businesses such as order-built homes, autoclaved aerated concrete (AAC)
- 2. Create new businesses

Homes operations

- Raise market share and cut costs in unit homes
- Expand apartment building business
- New phase for real estate and remodeling businesses
- Prepare base for seniors-oriented homes, medium-rise homes businesses
- Activate overseas business

Construction Materials operations

- Reconstruct configuration for compliance
- Rebuild foundation systems business
- Expand insulation materials business
- Secure earnings in AAC business



Health Care (1)

Strengthen global business platform for growth as 3rd major pillar of the Asahi Kasei Group after Material and Homes while strengthening profitability of domestic businesses

Enhance business infrastructure in US

 Locate part of Health Care sector strategic planning/execution function in the US, serve growing markets while accelerating innovation

Leverage external resources

 Leverage external innovative technology and advanced business models for enhancing established businesses and accelerating the creation of new businesses

Improve profitability in Japan

 Optimize pharmaceutical and medical device operations in Japan, build firm base of profitability to withstand challenging operating climate change



Health Care (2)

Pharmaceuticals Advance globalization

- Accelerate global Phase III clinical study for Recomodulin
- Launch Recomodulin in the US and establish global business platform
- Expand pipeline for new products both in Japan and overseas

Medical Devices Achieve stable growth

- Expand market share for Planova virus removal filters in biopharmaceuticals market
- Capture growing demand for dialysis products in Chinese market

Critical Care Proactive expansion

- Expand intravascular temperature management (IVTM) system into area of acute myocardial infarction
- Increase market penetration of LifeVest wearable defibrillator
- Launch new AED 3 and achieve leadership in AED market

New businesses

Moving toward the future, invest in disruptive technology which can change paradigms in the provision of care

Continue investments in medical ICT, regenerative medicine, diagnostics, etc.



Health Care (3) ZOLL

Major actions since acquisition by Asahi Kasei

Japan

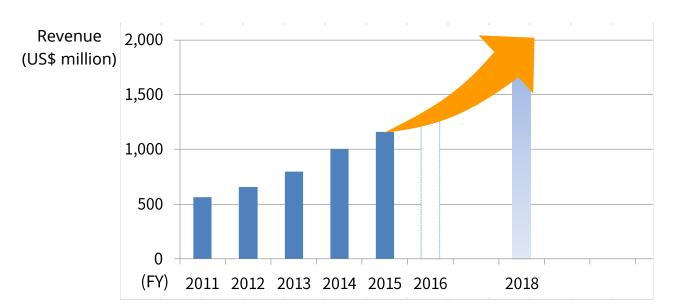
Worldwide

Approval received

Businesses acquired LifeVest wearable defibrillator

- Emergency medical service defibrillator
- Hospital defibrillator
- New indication for Thermogard IVTM
- Portable ventilator business of Impact Instrumentation, Inc.
- Temperature management system business of Philips
- Advanced Circulatory Systems, Inc. (intrathoracic pressure regulation)
- Kyma Medical Technologies, Ltd. (technologies to measure early signs of congestive heart failure)

Helping save more lives around the world by enhancing the quality of acute critical care and expanding operations within this domain



Notable development **Establishment of the ZOLL Foundation**

Supporting resuscitation and acute critical care research and educational activities with a focus on new investigations

The ZOLL Foundation

7. Financial and capital strategy (FY 2016–2018 cash flow and allocation)

Execute strategy for future growth; perform return to shareholders while raising corporate value

Operating cash flow (3-year total): ¥600–700 billion

- Enhancing competitiveness of established businesses
- Creating new added value in each sector

Total investment (3-year total): ≈¥700 billion

 Proactively advance M&A and other new investment in addition to investment to maintain and expand established businesses

Target for total return ratio: 35% in FY 2018

Flexibly perform share buybacks in addition to stable and continuous dividend increases

Funding policy

In principal by borrowings while maintaining D/E ratio around 0.5

Enhancing profitability

SL2018 Project

(extension of SL200 Project for improved profit structure)

Activity based on the "three actuals"

Raising productivity and heightening specialization and efficiency of supporting functions

- Raise productivity within each business sector
- Heighten specialization and efficiency of supporting functions across the Asahi Kasei Group





CSR at Asahi Kasei Group

Our Group Mission is achieved by executing CSR Fundamentals and CSR in Action

Addressing social challenges through

our business activities

CSR in Action

- Executing mediumterm management initiatives
- Business operations

Group Mission
Contributing to life
and living for people
around the world.

Raising corporate value for our various stakeholders

CSR Fundamentals

- Compliance
- Responsible Care
- Corporate Citizenship
- Respect for Employee Individuality

Thorough compliance, safety, environmental protection, and community fellowship as a corporate citizen



Nurturing the Next Generation (school visits)



Coexistence with the Environment (afforestation)



Promotion of Sports (distance running team, judo team)

Creating for Tomorrow

The commitment of the Asahi Kasei Group:

To do all that we can in every era to help the people of the world make the most of life and attain fulfillment in living.

Since our founding, we have always been deeply committed to contributing to the development of society,

boldly anticipating the emergence of new needs.

This is what we mean by "Creating for Tomorrow."